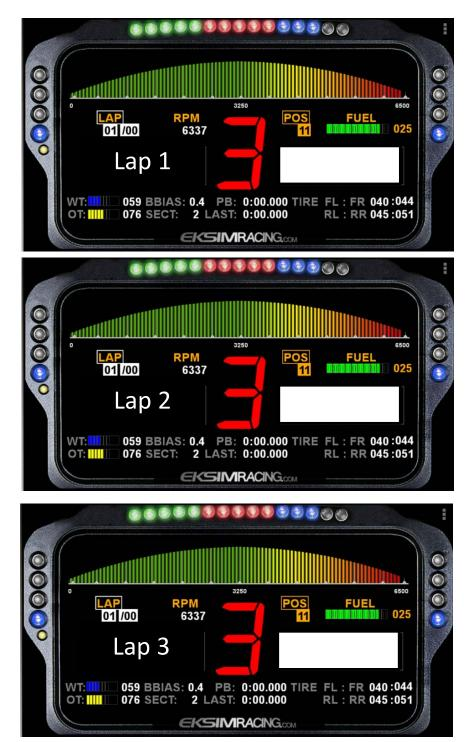
Reception Topic: Superheroes! Block D: Superhero Vehicles Session 1





Small world cars and roads

Toilet roll cars

You will need:

- Toilet rolls
- Split pins
- Paint
- Card
- Scissors
- White labels
- Black pen
- Pencil
- Blu Tack™

Directions

- Paint toilet roll in chosen colour
- Whilst the paint is drying, draw around the base of a toilet roll 4 times onto card
- Cut out each of the circles to make the wheels, then colour a tyre around the edge
- Ask an adult to help you cut 3 sides of a small rectangle out of the top of the tube (once dry). Fold the tube back along the 4th side to make a seat.
- Using a pencil and Blu Tack[™], make a hole in the centre of each wheel and at 4 points on the tube. Use split pins to attach the wheels to the cars.
- Add detail as desired, e.g. racing car number/stripes.
- Whizz your car around a shape track!





Reception Topic: Superheroes! Block D: Superhero Vehicles Session 1



large paper on the floor. How many times can your car race around the track before the sand disappears?

Child led racing car activity ideas

Car tracks in shaving foam



Car creations with community play blocks/cardboard boxes, tyres/hoops etc.

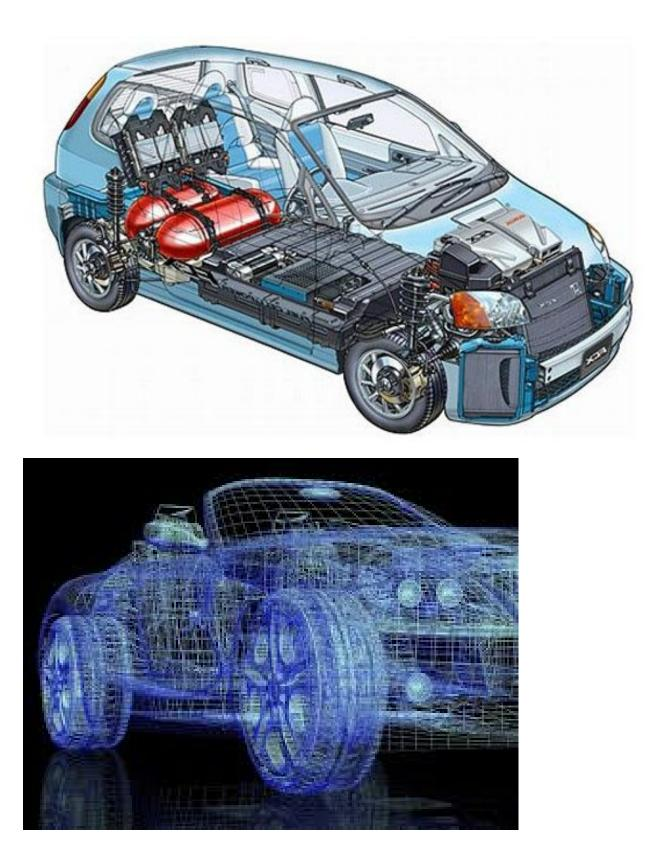







Car wash/garage/pit stop role-play areas

- Tools
- Oil cans
- Water sprays
- Watering cans
- Sponges and buckets
- Spare tyres
- Overalls
- Clipboards
- Till





www.alamy.com - D64G4C

